LT-870S Wireless DMX512 Transceiver













matches one or multiple receivers if using the same ID. (Supporting point-to-point, point to multipoint communication), LT-870S is used for data transmission between DMX console and lights, or between lights and lights, which

replace the wired transmission. The data will not be delayed, will be true and reliable during transmission process.

LT-870S with automatic frequency hopping function, LT-870S will automatically choose clear channel to send DMX512 data when works as an emitter, and can search and match the correct channel to receive DMX 512 data when works as a receiver.

Use relay settings or connect to booster antenna to further the communication distance.

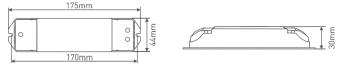
1. Technical Specs:

LT-870S Wireless DMX512 Transceiver

Input/Output Signal:	DMX512	Communication Distance:	
Input Voltage:	5~24Vdc	(weather/environment affects the actual values) Working Temperature: -30℃~55℃	
Working Frequency:	2.4GHz	Dimensions:	L175×W44×H30(mm)
Max. Transmitted Power:	20dBm	Package Size:	L178×W56×H33(mm)
Receiver Sensitivity:	-96dBm	Weight (G.W):	125g

LTECH

2. Product Size:



3. Configuration Diagram:



4. Dip Switch Operation:

4.1 Dip Switch 9-10: Mode



The 10th is ON, the 9th is OFF

LT-870S works as a receiver.



The 10th is OFF, the 9th is OFF

LT-870S works as an emitter. Sending out the data from the DMX console.



The 10th is OFF, the 9th is ON

Self-testing mode,

Sending out the auto-generated DMX console data (170 pixels full color smooth changing effect).

4.2 Dip Switch 7-8: transmission power



dBm	7	8	Diagram
High	OFF	OFF	
Middle	OFF	ON	
	ON	OFF	
Low	ON	ON	

4.3 Dip Switch 1-6:



Communication between emitter and receiver will be normal if they have the same ID.



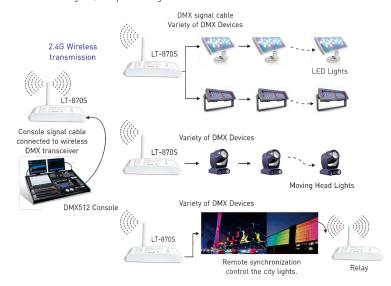


www.ltech-led.com

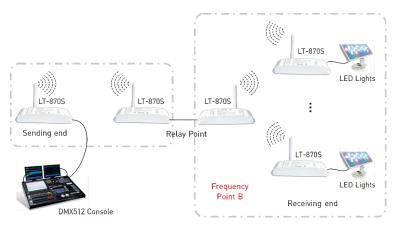
* 64 kinds of ID combinations in total

5. Wiring Diagram:

5.1 One sending end, multiple receiving ends:



5.2 Relay way to extend the communication distance:

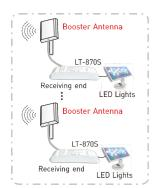




5.3 Extend the communication distance by boost antenna:



[Attn] Please install the booster antenna in high open place the communication distance can up to 1000-2000 meters generally.



6. Attention:

- 6.1 The product shall be installed and serviced by the qualified person.
- 6.2 This product is non-waterproof. Please avoid the sun and rain. When installed outdoors please ensure it is mounted in a water proof enclosure.
- 6.3 Good heat dissipation will prolong the working life of the controller. Please ensure good ventilation.
- 6.4 Please check if the output voltage of the LED power supply used comply with the working voltage of the product.
- 6.5 Please ensure that adequate sized cable is used from the controller to the LED lights to carry the current. Please also ensure that the cable is secured tightly in the connector.
- 6.6 Ensure all wire connections and polarities are correct before applying power to avoid any damages to the LED lights.
- 6.7 If a fault occurs please return the product to your supplier. Do not attempt to fix this product by vourself.

7. Warranty Agreement:

- 7.1 We provide lifelong technical assistance with this product:
- A 5-year warranty is given from the date of purchase. The warranty is for free repair or replacement if cover manufacturing faults only.
- For faults beyond the 5-year warranty we reserve the right to charge for time and parts.
- 7.2 Warranty exclusions below:
- Any man-made damages caused from improper operation, or connecting to excess voltage and overloading.
- The product appears to have excessive physical damage.
- · Damage due to natural disasters and force majeure.
- . Warranty label, fragile label and unique barcode label have been damaged.
- The product has been replaced by a brand new product.
- 7.3 Repair or replacement as provided under this warranty is the exclusive remedy to the customer. LTECH shall not be liable for any incidental or consequential damages for breach of any stipulation in this warranty.
- 7.4 Any amendment or adjustment to this warranty must be approved in writing by LTECH only.
 - ★This manual only applies to this model. LTECH reserves the right to make changes without prior notice.